Viking 30





Viking 30

Part. no: 100032001, top connection Part. no: 100032002, rear connection

The timeless design with glazed hearth door and compact external dimensions makes the Viking 30 a focal point in both new and old kitchens. Only 5 cm light concrete is required as a firewall on each side of the range. The modern hearth, where the fuel is combusted by supplying secondary air via holes in the soapstone walls, provides the highest possible efficiency. The convection system ventilates the range while heating the room air. For newly built houses or for mechanical ventilation, the range is prepared for connection to the outdoor air. The handle in oak or stainless steel does not get hot during use. The chimney can be connected at the rear or at the top. The range is accompanied by stove hook, soot rake, ash box, stove black and heat-proof mortar. For rear connection, a chimney collar and flue connection are also included.

Accessories



Extension kitPowder coated black
Gives the height 900-920 mm
Part. no: 100032860



Floor panel
Powder coated black
500x400 mm.
Part nro: 990000501



Fan/Heat mover Height 180mm Blade width 180mm Part. no: 990001026







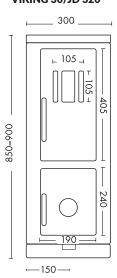
Technical data

Power (kW)	6
Effeciency (%)	78
Heating surface (m²)	30-70
Height (mm)	850-900 (920)
Depth (mm)	600
Width (mm)	300

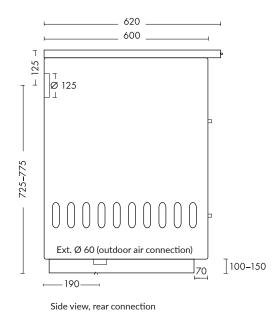
Weight (kg)	140
Length of firewood (max mm)	370
Approval Certificate	0386/04
Flue pipe dimension \emptyset (mm)	125
External air connection Ø (mm)	65
Warranty (Not applicable to glass and replaceable fireplace details)	10 år

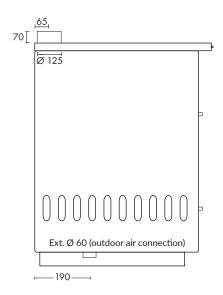
Dimensional drawing, mm

VIKING 30/JD 320



Front view





Side view, top connection